
Reading energy bills

How to read bills to identify concessions, the best offer, energy use and payments.





How do I read my bill?

Reading your bill can be daunting and confusing. This bill explainer will show you which parts of the bill are most important so you can find the information you need and ignore the bits you don't.



Concessions

Here, you'll find a list of the concessions that your energy company is applying to your bill. If your concession is not listed here, hop on the phone to your energy company. They can only apply the concessions they know about.



Best offer

This part shows you the best possible energy plan available with your current energy company. If you're not currently on this plan, it's a good idea to phone your energy company to switch plans so you can start saving money today.



This is a simple way to show you how much energy you're using on average (in kilowatts per day). You can compare your bill with the same time last year to see if there's been an increase or decrease in usage.

Seasonal variation

With the need to heat and cool our homes, it makes sense that our bills will be reflective of the seasons. This graph shows you whether you have a higher bill in winter or summer.



Usage and service charges

This shows you the cost of your current electricity bill, not to be confused with the figure that shows the amount of money you previously owe.

Unpaid amount from previous bill

If you've missed a payment or your payment hasn't been received, the amount you owe (debt) will be reflected here. If you are having trouble paying your previous bill, you may be eligible for a Utility Relief Grant. For more information, call your energy company.

Total amount owed

This amount reflects the cost of your current bill plus any debt you owe to your energy company.

Billing period

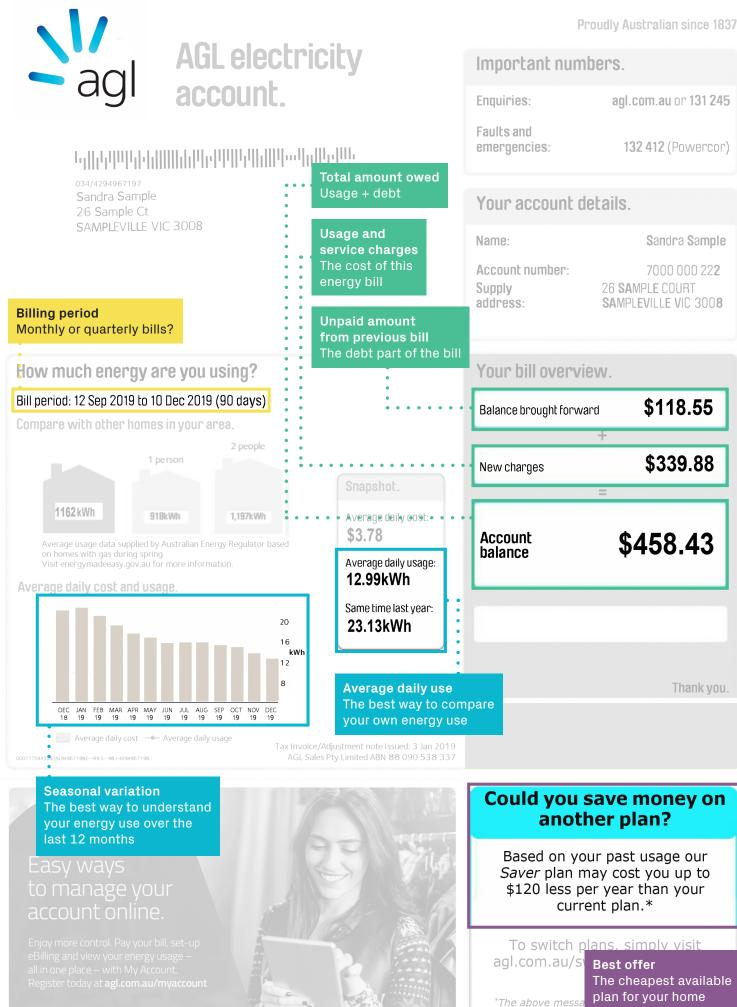
This part of the bill tells you how often your bills arrive and whether you're paying for one month or three months of electricity.

Supported by



Proudly Australian since 1837.

energy regulations



Important information.

Payment assistance. There are a number of options available to eligible customers, including Victorian Government energy concessions and rebates, AGL payment plans and the Centrepay scheme. To find out more, visit **agl.com.au/Concessions**

Need an interpreter? Call **1300 307 245**. 需要传译员吗? 请电上述号码。

هل تحتاج لمترجم؟ اتصل على الرقم أعلاه. Cần có thông dịch? Gọi số trên đây.

Hearing impaired (TTY). Call **133 677** and quote 1300 664 358.

If you don't wish to receive marketing information about AGL products and services, visit **agl.com.au/DoNotContact**

Compare energy plans Visit compare.energy.vic.gov.au to

compare all readily available plans in your area. Moving? Visit agl.com.au/Move to

arrange an electricity connection at your new premises.

Energy efficiency. For information about energy efficiency, visit www.victorianenergysaver.vic.gov.au or call 136 186.

Your electricity supply details.

Supply address:26 SAMPLE COURT SAMPLEVILLE VIC 3008Supply period:12 Sep 2019 to 10 Dec 2019 (90 days)NMI:62033944Energy Plan:Savers



Meter	Read	Start	End	kWh
no.	type	reference ¹	reference ¹	
A75835	Actual	1,379	2,541	1162.416

¹These reference reads are a guide only and may not reflect the total energy consumption for this billing period. Your next meter read is due between **10 Mar 2020**. Please ensure easy access to your meter on these days.

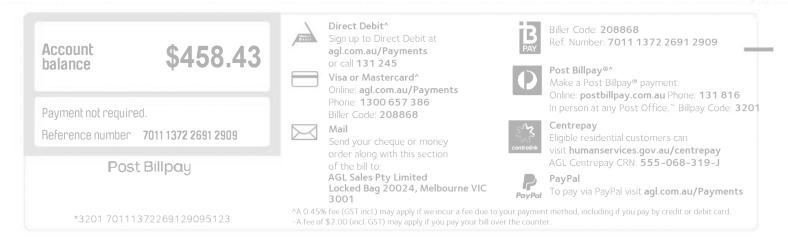
How we've worked out your bill.

Previous balance and payments.		Total
Previous balance	\$268.55	
1 Oct 19 payment	\$150.00cr	

Balance brought forward \$118.55

New charges and credits.

Usage and supply charg General Usage Supply charge Total charges Credits	es Units 1162.416kWh 90 days	Price \$0.29 \$1.29	Amount \$336.98 \$116.10	+	\$453.0 8
	_		¢crr4	1	
Annual Electricity Cor	icession		\$65.54c	r	
8% Pay On Time Discoun	È.		\$36.25c	r	
• Total credits					\$101.79
	dits				\$30 8 .98
Concessions If it's not listed here, it's not being claimed				=	\$30.90
(includes GST)				=	\$339.88



+00007011137226>

+002662+ <9129095123>



Electricity account				0	Enquiries 133 46 Street Light or Power Failure (24 Hrs) AusNet Elec Services 131 79
000/0 SAM SAMPLE SAMPLE RD SAMPLEVILLE VIC					Internet energyaustralia.com.a
		illing period onthly or quarterly b	vills?		Payment required
Customer number	1234 567 89	90	•		-
Account number	3333 333 33	33	•		Total amount \$475.15
Service address	SAMPLE RD	, SAMPLEVILLE VIC 300	0		347 3.13
ax Invoice	Issue date 03	3 Mar 2019	•		Your account has a credit balance
	summary 30	0 Nov 2018 to 28 Feb 2	019		Any applicable pay on time
Plan Dpening balance	/ou ay ay	2 Nov 2018 to 28 Feb 2 \$60.00Cr \$60.00Cr \$60.00Cr	Regular \$331		Any applicable pay on time discounts will be applied on your next bill
Plan Opening balance Payment received thank y 05 Dec 2018 BPa 04 Jan 2019 BPa 08 Feb 2019 BPa	/ou ay ay	\$60.00Cr \$60.00Cr	Regular \$331 \$180	.81 .00Cr	discounts will be applied on your next bill Could you save money on
lan Dening balance Gyment received thank y 05 Dec 2018 BPa 04 Jan 2019 BPa 08 Feb 2019 BPa	rou ay ay ay	\$60.00Cr \$60.00Cr	Regular \$331	.81 .00Cr	discounts will be applied on your next bill Could you
Plan Opening balance Payment received thank y 05 Dec 2018 BPa 04 Jan 2019 BPa 08 Feb 2019 BPa Adjustments Balance carried forward	rou ay ay ay	\$60.00Cr \$60.00Cr	Regular \$331 \$180	.81 .00Cr	discounts will be applied on your next bill
Plan Depening balance Payment received thank y 05 Dec 2018 BPa 04 Jan 2019 BPa 08 Feb 2019 BPa Adjustments Balance carried forward Current charges (see over Fotal amount due (incl. C	rou ay ay ay I I GST)	\$60.00Cr \$60.00Cr \$60.00Cr	Regular \$331 \$180 \$151 \$323 \$475	.81 .00Cr 3.34	discounts will be applied on your next bill
Plan Opening balance Payment received thank y 05 Dec 2018 BPa 04 Jan 2019 BPa	/ou ay ay ay I I GST) his bill by the due of his bill by the due of	\$60.00Cr \$60.00Cr \$60.00Cr	Regular \$331 \$180 \$15 1 \$323	.81 .00Cr 3.34	discounts will be applied on your next bill

Your electricity rates haven't changed

energyaustralia.com.au

•



Your electricity usage and service calculation

	, ,				
Account number	3333 333 333	Billing period	30 Nov 2018 to 28 Feb 2019		
NMI	4444444444	Service address	Sample Rd, Sampleville VIC 3000		
Details Regular Saver			Total Usage	Charge/ Rate	\$
30/11/2018 - 28/02	/2019 - 91 Days				
Energy Charges					
30/11/2018 - 28/02	-				
* Regular Saver Peak	Consumption		963.000 kWh	\$0.33400 per kWh	\$321.87
* Regular Saver Supp	oly Charge			\$1.2400 per day	\$112.84
30/11/2018 - 28/02	/2019 - 91 Days				
* Annual Electricity C	Concession				\$68.59C
* Total Current Cha	arges (incl. GST of \$29.39)				\$323.34
Concessions					

If it's not listed here, it's not being claimed

as an average per day over the number of days that apply to this rate.

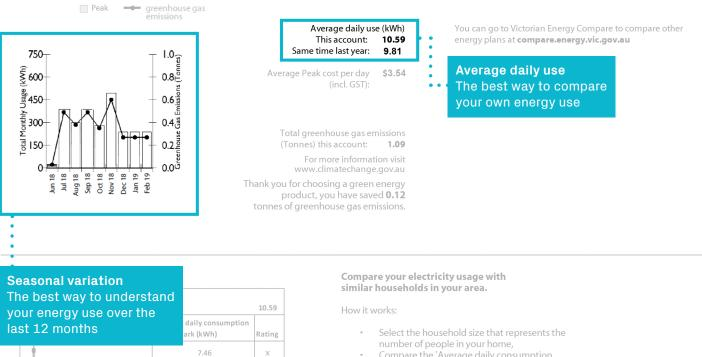
Electricity usage and greenhouse gas emissions

11.46

13.07

14.49

15.79



 Compare the 'Average daily consumption benchmark' to 'Your household daily consumption'.

To find out more about how average household energy usage is calculated and get some energy efficiency tips, visit www.energymadeeasy.gov.au

This benchmark applies to residential electricity consumption. It is calculated based on figures provided by the Australian Energy Regulator (AER) and is indicative only. Consumption benchmarks exclude some large appliances, such as pool pumps, and generation systems (e.g. PV). For more information or useful energy efficiency tips, visit: <u>www.energymadeeasy.gov.au</u>

 \checkmark

 \checkmark

^^Estimated savings or best plan confirmation shown on the front of your bill are based on your past 12 months usage, or your available usage data (if less than 12 months) and our current in market plans at the time this bill was issued. We update our plans from time to time. If you switch plans, the amount you may save will depend on the plan you choose and the amount of energy you use. Go to **energyaustralia.com.au/vic-changes** to find out more.

 For this billing period the following index reads have been provided by your distributor. A value of zero may be the result of the information not being available.

 Meter Number
 Start Date
 Reading
 End Date
 Reading

 11111111
 30/11/2018
 5612
 28/02/2019
 6575

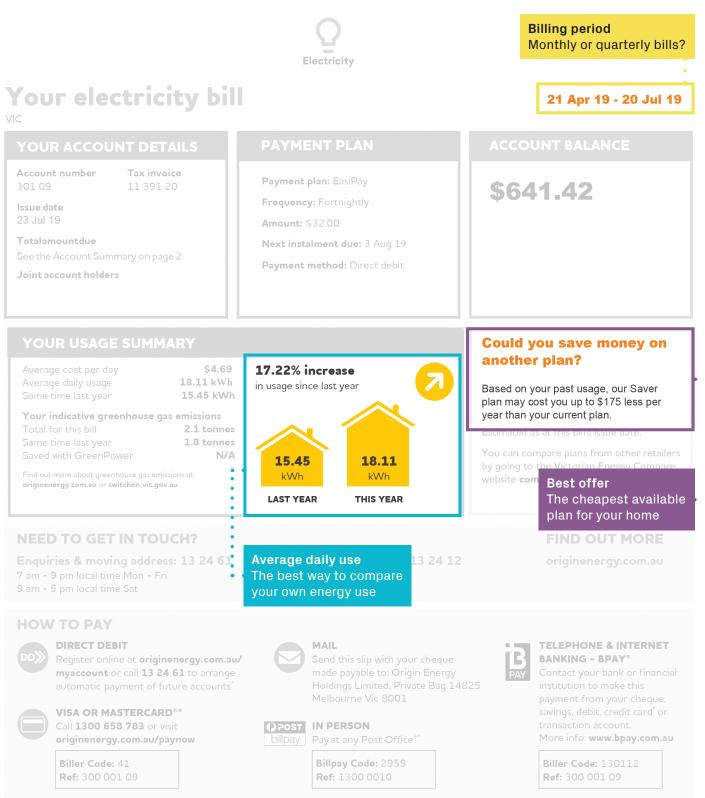
0.0

ŵ.

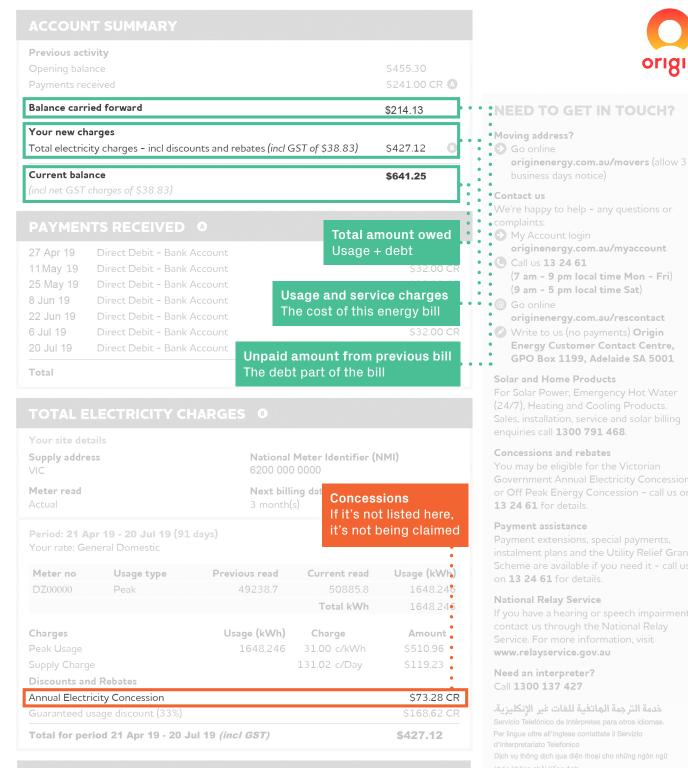
* * * *



ն է լեղել է լեղեկիկինի վերել է ինչ ու է



Visa or MasterCard payments may incur a processing fee of 0.55% (incl GST) of the total payment amount. This will be shown on your next bill. Some exemptions and payment limits may apply. 'Payment processing fee of \$2.00 (incl GST) may apply. Origin Energy Electricity Ltd ABN 33 071 052 287



YOUR USAGE BREAKDOWN

Average cost per day	\$4.69	kWh	Tonnes
Average daily usage	18.11 kWh	598.4	0.75
Same time last year	15.45 kWh	596.4	0.75
		448.8	0.57
Your indicative greenhouse g	as emissions		
Total for this bill	2.1 tonnes	299.2	0.38
Same time last year	1.8 tonnes	149.6	0.19
Saved with GreenPower	N/A		
Find out more about greenhouse gas em originenergy.com.au or switchon.vic.go		Jul Aug Sep Oct Nov Dec Jan Fo Monthly electricity usage Greenhouse gas emission	⊧b Mar Apr May Jun Jul

Seasonal variation The best way to understand your energy use over the last 12 months

非英語語言電話傳譯服務。